Measurement of Magnetic field around KAGRA

Kazuhiro Hayama Atsuta, Ogawa, Yamaguchi, Araya, Ueshima, Uchiyama, Ono, Kanda, Saito, Somiya, Nishizawa, Miyakawa, Miyoki, Yano



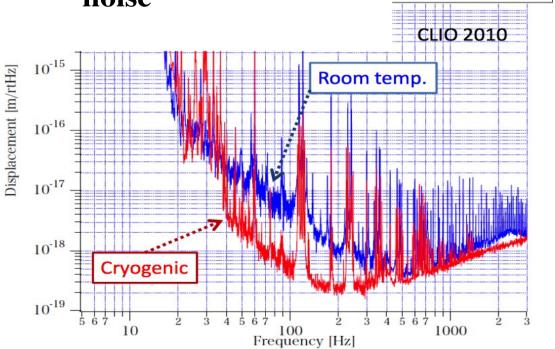
KAGRA

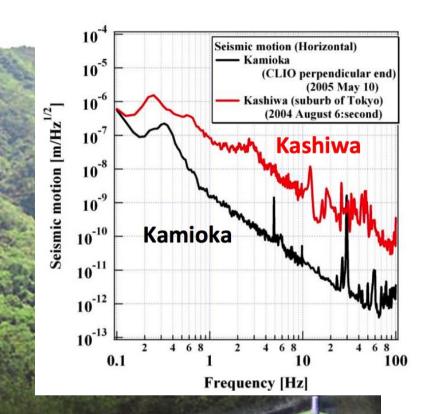
near 242K)

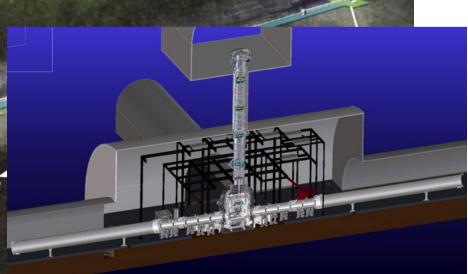
near 18K, Per near 17K)

• Arm: 3 k m

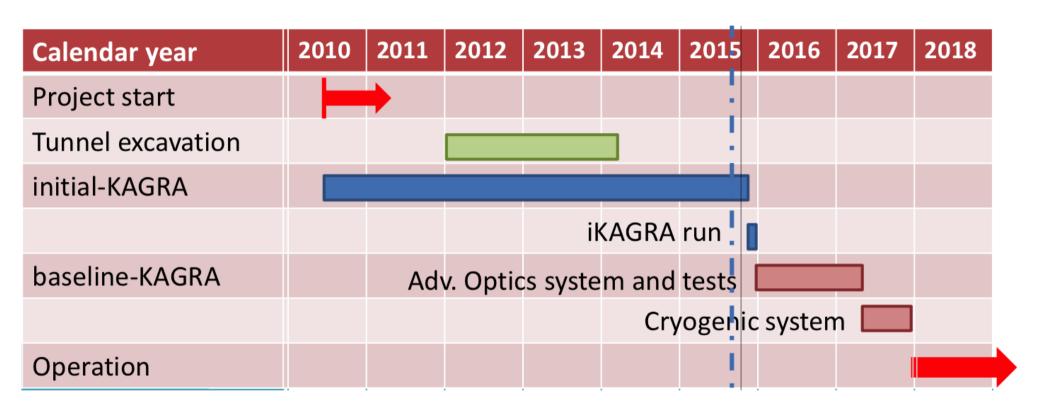
- Underground
 - Reduction of Seismic noise
- 20K sapphire mirror
 - Reduction of thermal noise








KAGRA Schedule



Excavation (2012-2014)



Cryostat installed




end test mass

input test mass

3km Arm Cavity

Mode -Cleaner

Pre-Mode Cleaner Locked




end test mass

Cryostat

3km Arm Cavity

Mode -Cleaner

Mode Cleaner (2015 Dec)



end test mass

3km Arm Cavity

Mode -Cleaner

A lot of task on going for engineering run in March

Motivation of the measurement of the magnetic field

- How strong the magnetic field due to the Schumann resonance at the KAGRA site.
- The underground can shield the magnetic field?
- How is the geomagnetic field at the KAGRA site?

Magnetometer and DAQ

Phoenix geophysics AMTC-30



Magnetotellurics method

Frequency band: 1-10000Hz

Sensor noise 1E-6nT/Hz^-1/2 MTU-5A

DAQ

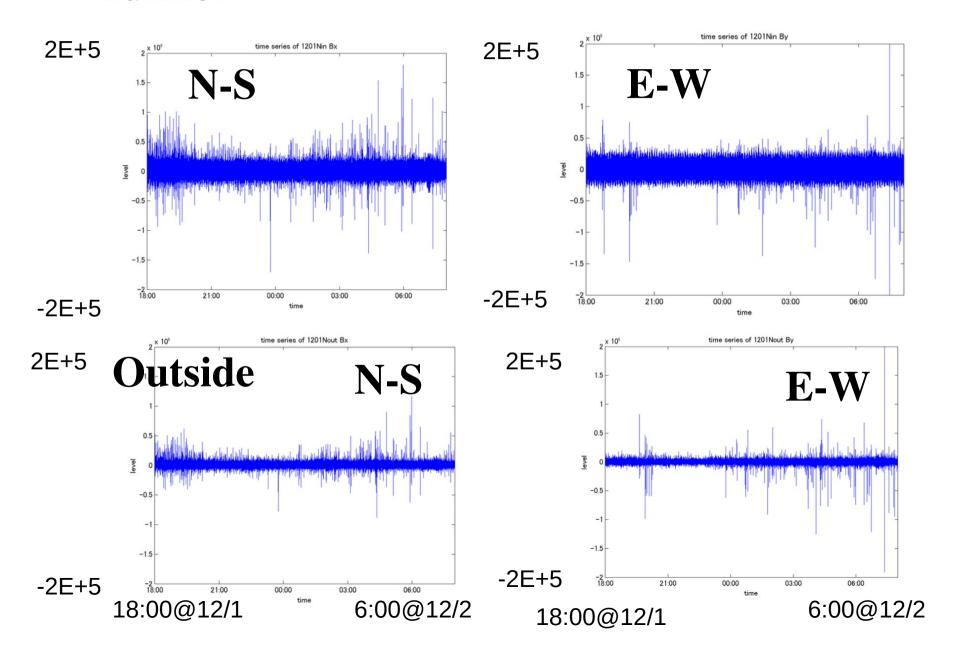


2015 12/1-12/3

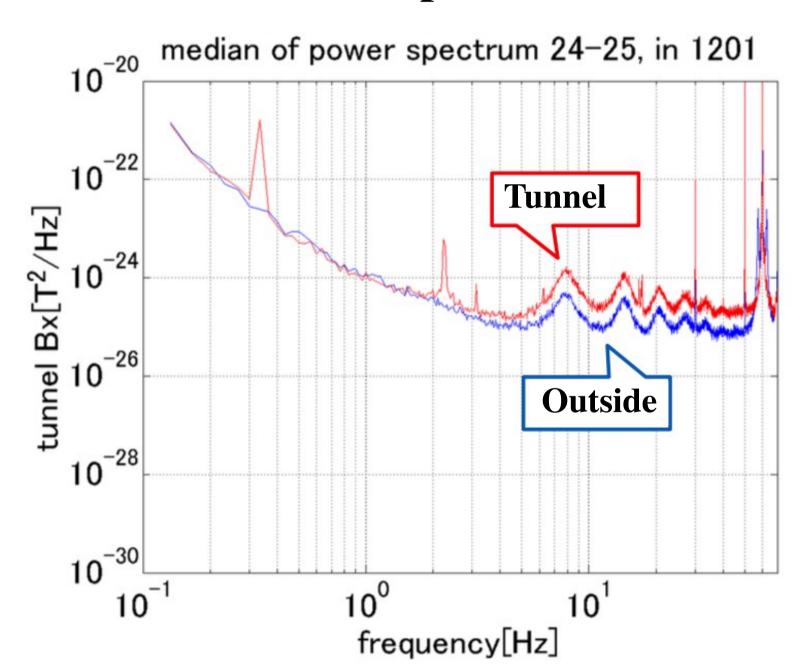


18:00, 12/1 - 6:00, 12/2

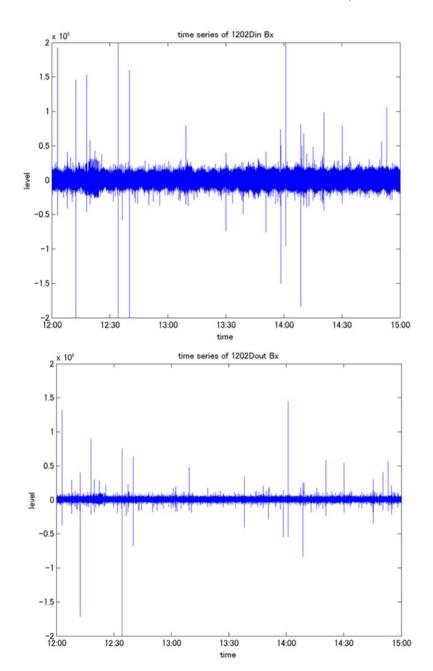
Tunnel

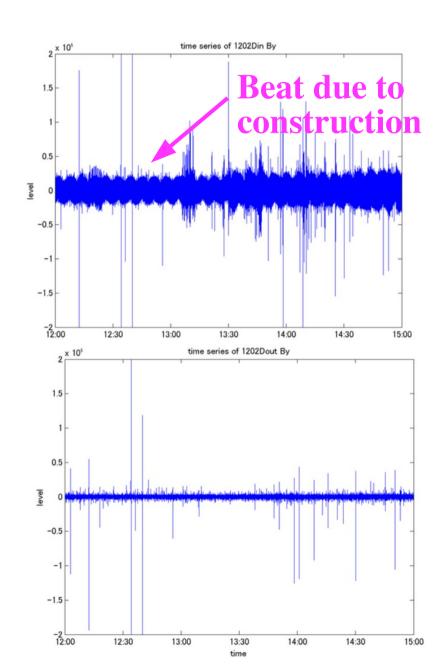


Power spectrum

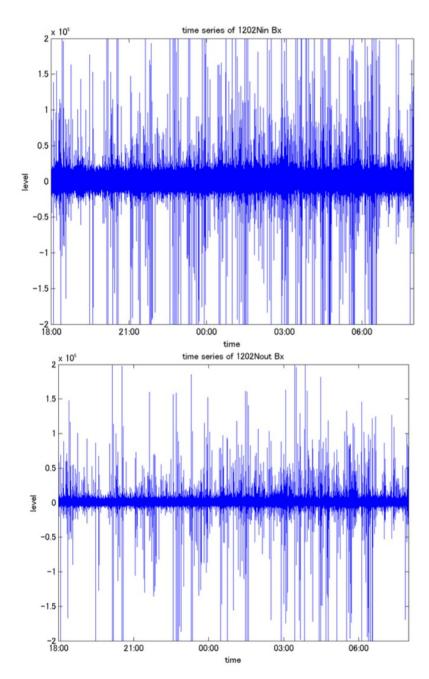


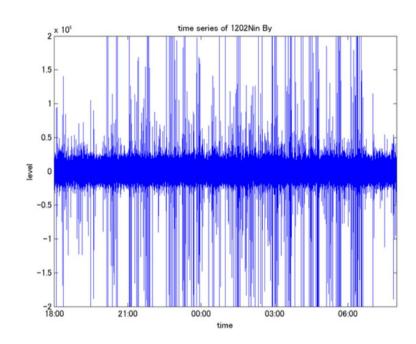
12:00, 12/2 - 15:00, 12/2

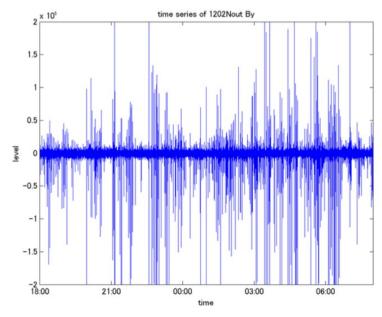




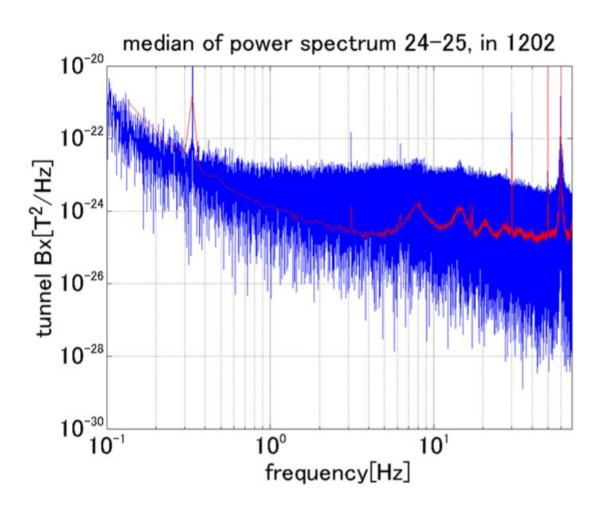
18:00, 12/2 – 8:00, 12/3 Bad weather, many lightning







The median PSD is the same level as the one on 12/1



Summary

- The Schumann resonances up to 5th were seen clearly at the tunnel and outside of the KAGRA.
- The geomagnetic field at the KAGRA site is
 - 5E-13T/rHz@10Hz (tunnel)
 - 3E-13T/rHz@10Hz (outside)
- The magnetic field at the tunnel is larger than outside.